


## Montana Tunnels Mining, Inc.


## Mine Overview

## **Historic Mining District**









#### **Historic Mines Near Montana Tunnels**

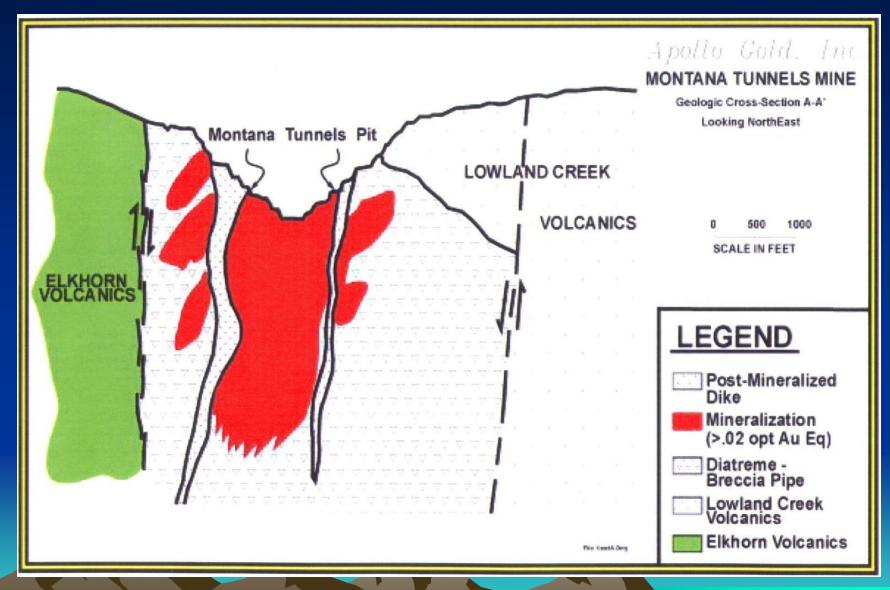


# Montana Tunnels Mine Overview & Mill Facility






#### **General Cross Section**



## Typical Veins in Central Ore Body



## Lead/Zinc Sulfides and Pyrite Vein



## Charcoal in Diatreme





### **Gold and Silver**



Mine Operations









## Mill Operations

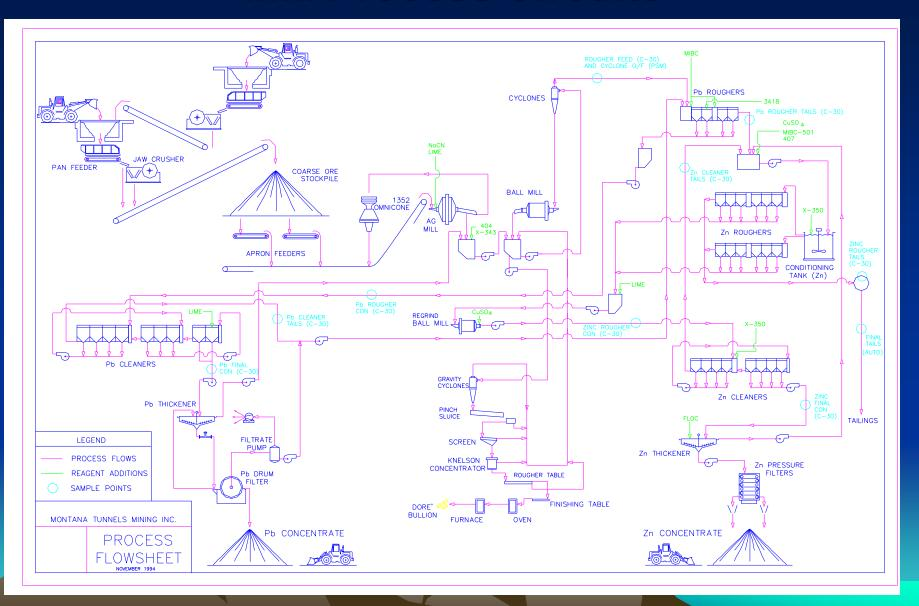


## **Concentrate Filtration and Shipping**





#### **Mill Process Circuits**



## **Gravity Gold Collection and Refining**







#### **Montana Tunnels Production History**

- Mine Startup
- Length of Operation
- Total Ore Processed
  - >Gold Recovered
  - >Silver Recovered
  - >Lead Recovered
  - >Zinc Recovered

February 1986

23 Years

100 Million tons

1.6 Million oz.

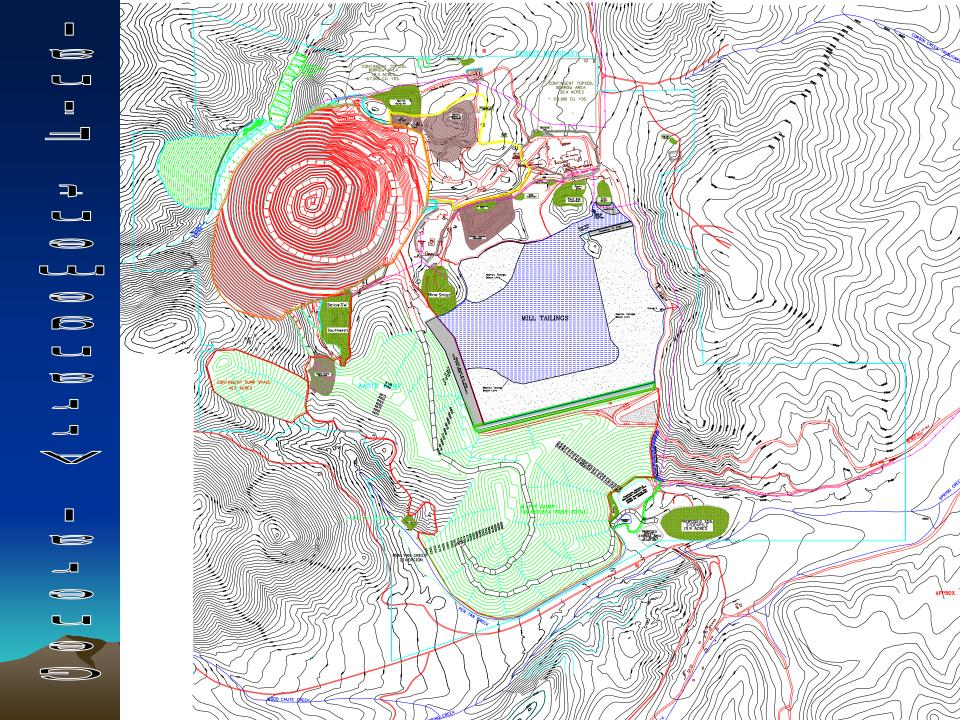
30 Million oz.

300 Million lbs.

1 Billion lbs.

\*New Wealth Created


\$1.2 Billion



## **Tailings Impoundment**



# Clancy Creek Diversion Area



### Wetlands Mitigation Areas



